
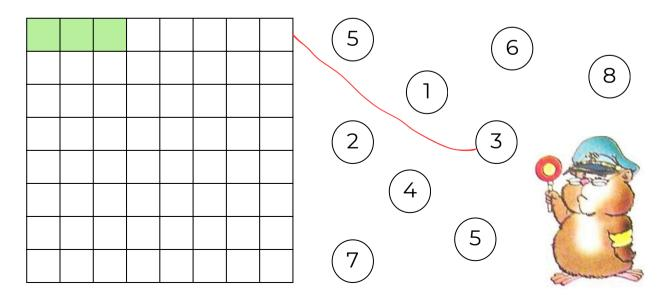
Homework 21

Decorate the frame. In the **top left corner** draw a **yellow triangle**, in the **lower right corner** - a **blue square**, in the **top right** - a **green rectangle**, and in the **lower left** - an **orange oval**. **In the center** draw a **red circle**.

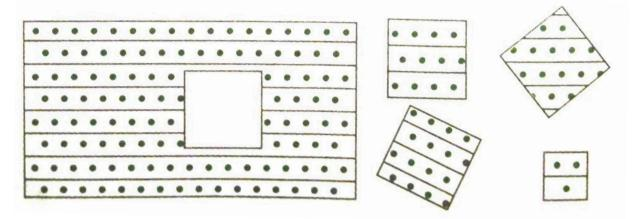


Problem 2

Color the squares to get «trains» of different lengths. How many «cars» are in your longest train? What about the shortest? Draw the lines to the correct numbers.



Find the right patch for the scarf.




Problem 4

Put the right number of **dots** into the empty boxes.

1	2		4			7	
---	---	--	---	--	--	---	--

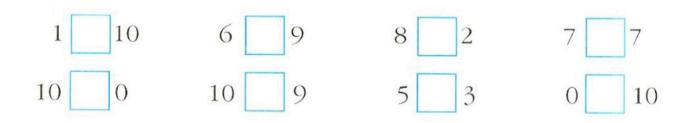
Problem 5

Finish drawing the masks.

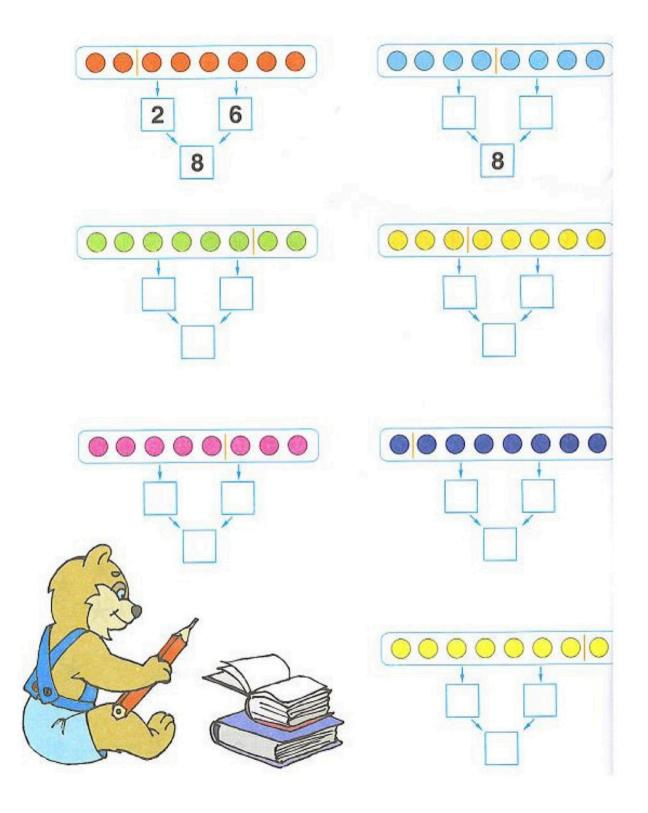


Problem 6


Compare the numbers and put the signs >,<,=.



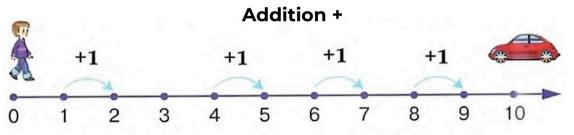
Put the numbers into the «windows». Teddy Bear started to solve the problem; now you continue it.



Teddy Bear has 3 caps of different colors. Color the picture and show all the ways to put the caps one after another.

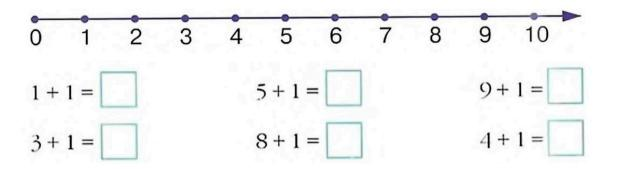


Problem 9

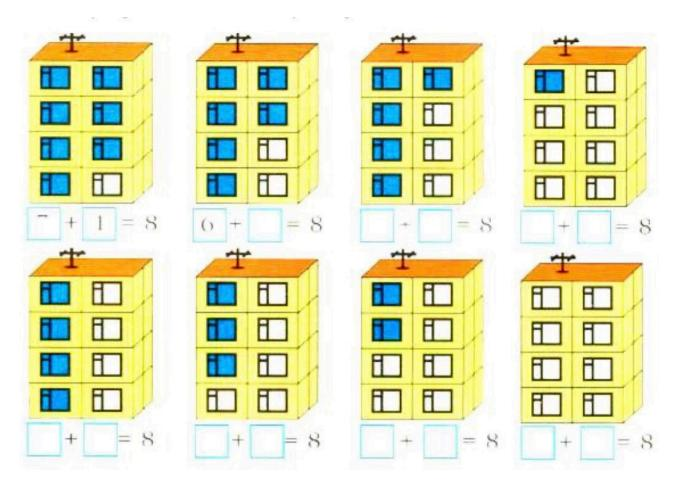


Remember: In order **to add 1** to any number, from that number you need to take **one step to the right** on the number line. By adding 1, you get the next number.

Solve the problems using the number line.



Look at the pictures. How many windows are in each building, how many of them are lightened, how many are dark? Write the corresponding number sentences.



Problem 11

Copy the picture. Make the two pictures look the same.

