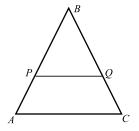
MATH 5: HOMEWORK 27 GEOMETRY REVIEW.

PARALLEL LINES AND ALTERNATE ANGLES

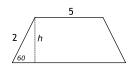
If one has two parallel lines and intersects both of them by a third line as shown in the figure to the right, then angles labeled by letters a_1, a_3 (alternate interior angles) will be equal. Conversely, if these two angles are equal, then the lines must be parallel.

- **1.** Let ABCD be a rectangle.
 - (a) Explain why the triangles ABC and ABD are congruent.
 - (b) Explain why in a rectangle, the two diagonals are equal.

- **2.** Triangle *ABC* is isosceles, and $\angle A = 50^{\circ}$.
 - (a) Find the other angles in the triangle.
 - (b) In the same triangle, line PQ is parallel to AC. Find angles $\angle P, \angle Q$.
 - (c) Prove that BP = PQ.

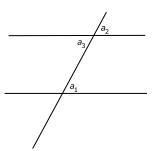


3. The figure to the right shows some of the angles and sides in a trapezoid. The height h of this trapezoid is equal to $\sqrt{3}$. Find all other angles, sides and area of the trapezoid. (Hint: you will need Pythagorean theorem!)



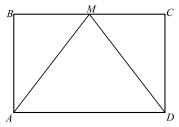


1

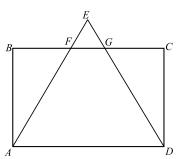


4. Explain how one can construct a rectangle with given sides a, b, using only ruler and compass (but not the protractor!).

5. In the figure to the right, ABCD is a rectangle, and M is the midpoint of BC. Prove that then triangle AMD is isosceles.



6. In the figure to the right, ABCD is a rectangle, and AE = DE. Prove that then BF = CG.



7. The following list shows some numbers, written by words in the language of some Pacific island nation. Each next number is equal to the previous one plus 2. Can you determine what these numbers are? thabung ke nua lo thabung ke nua vak libenyita ke nua khasa libenyita ke nua khasa libenyita ke nua thabung libenyita ke nua thabung ke nua lo libenyita ke nua thabung ke nua vak