



## 12/17/2017- TEST

1) Fill in the diagram for the equations, solve them, and check your answers.

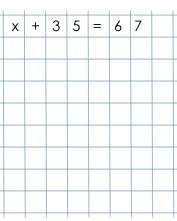












#### 2) Use a ruler.

- Plot straight line (NQ).
- Plot ray [**RT)**.
- Label the intersection **M**.
- Plot segment [MF].

Make a right-angle template.
Using the template compare the following angles. Mark with YES the ones that are larger than the right angle.

| ∠RMF | ∠QMF |
|------|------|
| ∠FMT | ∠TMN |

 $ec{Q}$ 

. F

. T

3) There are m liters of water in a bucket and n liters in a jar.

A girl poured c liters out of the bucket and d liters out of the jar.

Write the expressions to describe the following:



How many liters of water were in the bucket and the jar together?

How many liters of water is **left** in the **bucket**?

How many liters of water is **left** in the **jar**?\_\_\_\_\_

How many liters of water did she pour from a jar and a bucket all together?\_\_\_\_\_

4) Calculate, try to find the easiest way to do it, show your work:

5) Find the order of operations and solve:

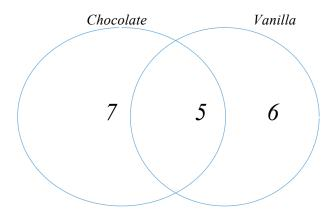
$$(15 + 20) - (10 + 5) =$$

#### 6) All kids in Michael's class like ice cream.

Michael asked his classmates a question: Do you like chocolate or vanilla ice cream?

Some of the kids said: Chocolate, some said: Vanilla, some said: both.

Michael decided to make a Venn diagram (he included himself of course!). After he counted all the answers, the diagram looks as follows:



How many kids are in his class?

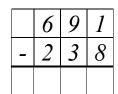
How many kids like both Vanilla & Chocolate?\_\_\_\_\_

How many do not like Chocolate?\_\_\_\_\_

How many **do not** like Vanilla?\_\_\_\_\_

#### 7) Compute:

|   | 3 | 5 | 6 |
|---|---|---|---|
| + | 1 | 6 | 5 |
|   |   |   |   |



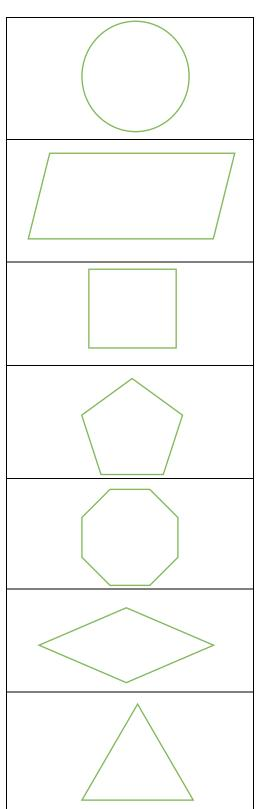
#### 8) Compare:

$$a - 5 \dots a - 5 + 1$$

$$n - 3 \dots n - 3 + 10$$

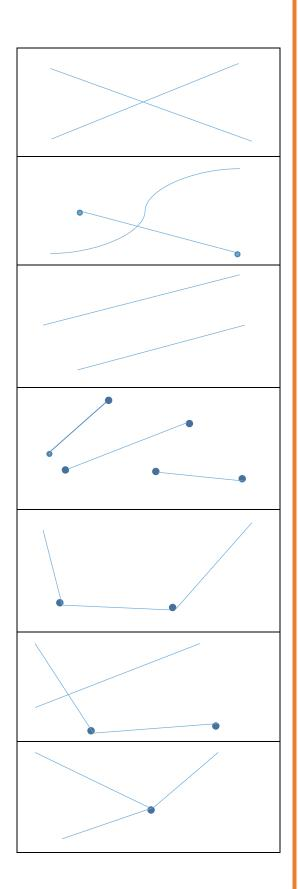
# 9) Read the description, find the figure, connect the description and the picture, try to name the picture

| A figure that has four right angles and all sides are equal             |  |  |
|---|--|--|
|   |  |  |
| A figure that has three   |  |  |
| vertices and three equal sides  |  |  |
| A figure that has eight equal sides                                     |  |  |
| A figure with at least one  |  |  |
| obtuse angle, four sides (not   |  |  |
| all are equal), has two pairs of parallel sides.                        |  |  |
| A figure that has no angles   |  |  |
| A figure with five vertices, all sides are equal.                       |  |  |
| A figure with two obtuse angles, two acute angles, all sides are equal. |  |  |



### 10) Connect the description in the first column to the right picture in the second column

| Three line segments                             |
|---|
| Two rays and one line segment                   |
| Two intersecting straight lines                 |
| Two parallel lines                              |
|   |
| Three Rays                                      |
| One curved line and one line segment            |
| One straight line, one ray and one line segment |



| TEST |   |
|------|---|
|      |   |
|      |   |
|      |   |
|      |   |
|      |   |
|      |   |
|      |   |
|      |   |
|      |   |
|      |   |
|      |   |
|      |   |
|      |   |
|      |   |
|      |   |
|      |   |
|      |   |
|      |   |
|      |   |
|      |   |
|      |   |
|      |   |
|      |   |
|      |   |
|      |   |
|      |   |
|      |   |
|      |   |
|      |   |
|      |   |
|      |   |
|      |   |
|      |   |
|      |   |
|      | 6 |