
Math Enrichment 4-5


Home Work 13

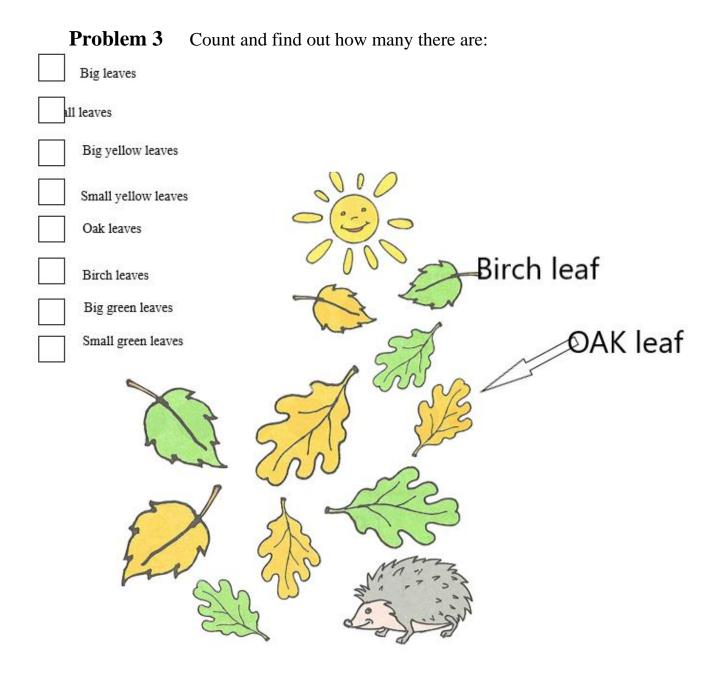
Problem 1

On each string draw the same number of beads as the number in the box.



Problem 2 Divide apples between all of the kids.

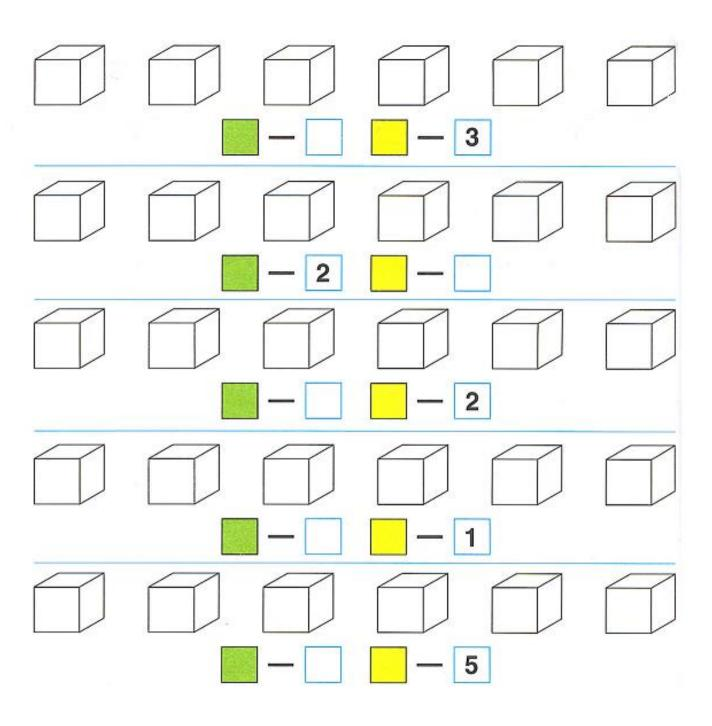




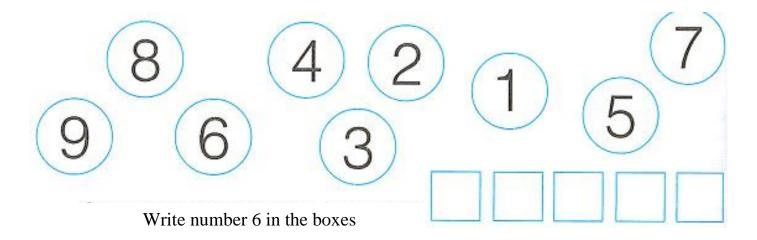
Optional: Write down your findings (comparison which number is greater or smaller than or equal to...etc.) in the space below:

Problem 4


Look at the numbers in the boxes and color in the cubes in each row. Write how many green and yellow cubes you got.



Problem 5 Color in the circle that has the number **6** blue.




Problem 6 Write the number of shapes under each picture and compare them by putting >, <, =, in between.




Problem 7 Help the Teddy Bear make the two pictures look the same:



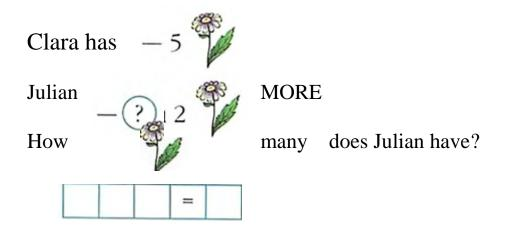
Problem 8 Bunny has 6 balloons.




He gave 4 balloons to his friend Bear. Color in all of the possible different ways he can give the balloons (do not repeat the color pattern).



Problem 9 Look at the picture. Try to make a math problem and solve it.



Circle the smallest pine tree.



Color in yellow the stripes that are longer than the colored one and blue those that are shorter than the colored one.

	7	