Connection between multiplication and division. Coordinates.

Check the result of the equations that Foxy Tail solved.

$$462 - \mathbf{x} = 75$$

 $x = 383$

$$y - 118 = 856$$

 $y = 974$

$$z - 145 = 238$$

 $z = 383$

Check:

Open up the parentheses:

$$95 + (a + 4) =$$

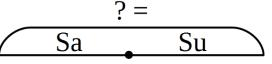
$$56 - (h + 15) =$$

$$58 + (65 - 47) =$$

$$79 + (14 + b) =$$

$$d - (16 - f) =$$

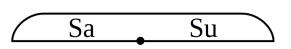
A. Mr. Frog has caught **m** mosquitoes on Sat mosquitoes on Sunday. How many mosquitc weekend?



B. Mr. Frog has caught **m** mosquitoes on Saturday. On Sunday he has caught **n** more mosquitoes than on Saturday. How many mosquitoes did he catch over the weekend?



C. Mr. Frog has caught **m** mosquitoes on Saturday. This is **n** more mosquitoes than he has caught on Sunday. How many mosquitoes did he catch over the weekend?



The connection between multiplication and division.

Multiplication and division are very closely related. They are reverse operations and both have to do with groups of equal size. You could say division is "backwards" multiplication. We get both a multiplication

Two **groups of 6** makes 12.

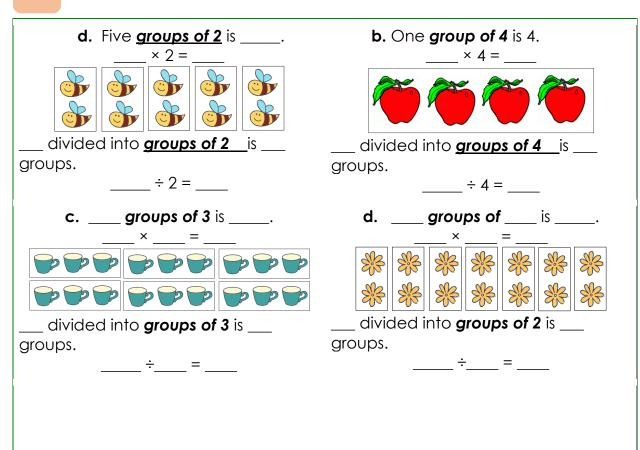
 $2 \times 6 = 12$



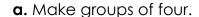
12 divided into **groups of 6** is two groups. $12 \div 6 = 2$

fact and a **division fact** from the same picture:

4



5 Make groups. Then write the division and multiplication facts that the pictures illustrate.




ake groups of two. 🎥 🎥 🥞

c. Make groups of four.



🕽 . Make groups of six. 🏻 🦽





6 Fill missing numbers in multiplication-division table.

	1	2	3	4	5	6	7	8	9	10
1	1	2	3	4	5	6	7	8	9	10
2	2		6	8		12	14		18	20
3	3	6	9	12	15	18	21	24	27	30
4	4	8		16	20	24	28	32	36	
5	5	10	15	20	25	30		40	45	50
6	6		18	24		36	42	48	54	60
7	7	14	21	28	35	42	49	56	63	
8		16	24	32	40	48	56	64	72	80
9	9		27	36	45	54	63	72	81	90
10		20	30	40	50	60	70	80		100

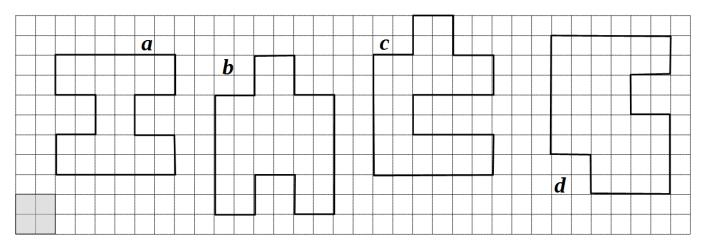
Use multiplication-division table to calculate:

56 ÷ 8 = ____

$$3 \times 3 =$$

$$49 \div 7 =$$

What would be the best strategy to count cells in each of the shapes



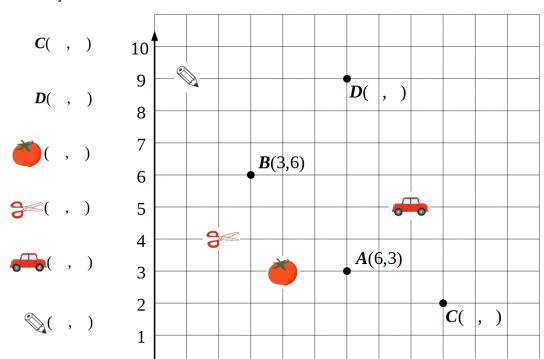
How did you use division for cell counting?

How did you use multiplication in this strategy?

Coordinates.

On maps and graphs, it is common to have a pair of numbers to show where a point is: the first number shows the distance along the horizontal direction from the zero point and the second number shows the distance along the vertical direction from the same zero point.

Compare the coordinates of points A and B. Find coordinates of the other objects.



Write only A's to balance each scale.