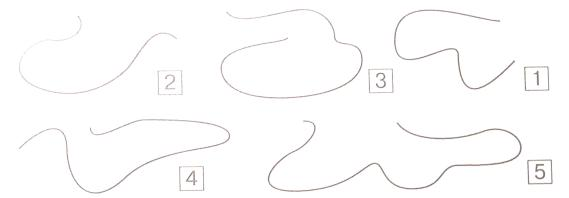
Math Enrichment 4-5


Home Work 13

Problem 1

On each string draw the same amount of beads as the number in the box.



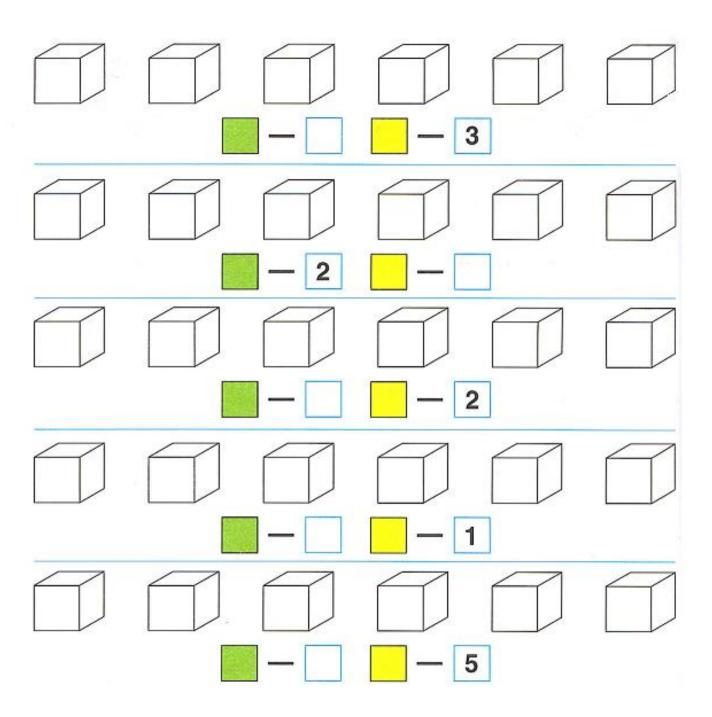
Problem 2 Divide the apples between all of the kids.



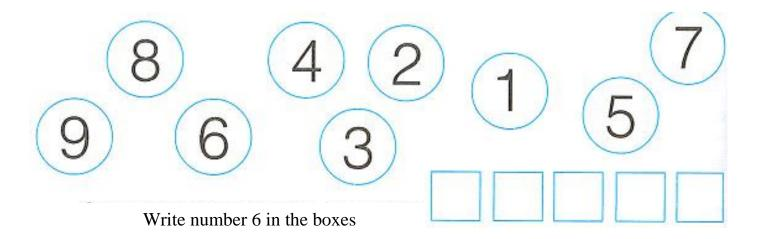
Problem	m 3 Coun	t and find out how	many there are:		
	Big leaves				
	Small leave	es			
	Big yellow	leaves			
	Small yello	w leaves			
	Oak leaves			3	
	Birch leave	es		000	1
	Big green l	eaves		3	Zen
	Small green	n leaves		5	5
			5.7. 5.7.	1 % S	
	7	N SI	J. M.	So de la constante de la const	L'I'SW

Problem 4


Look at the numbers in the boxes and color in the cubes in each row. Write how many green and yellow cubes you got.



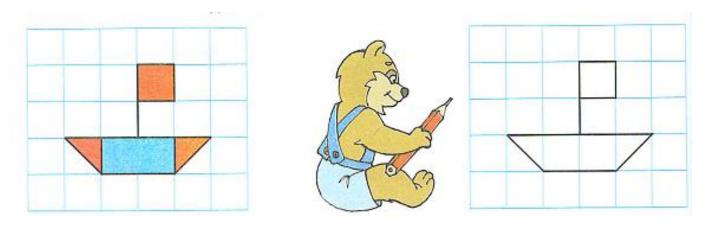
Problem 5 Color in the circle that has the number **6** blue.




Problem 6 Write the number of shapes under each picture and compare them by putting >, <, =, in between.




Problem 7 Help the Teddy Bear make the two pictures look the same:



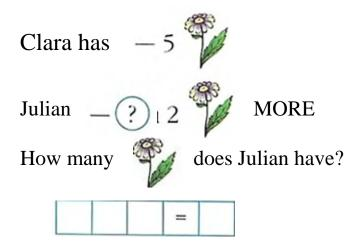
Problem 8 Bunny has 6 balloons.



He gave 4 balloons to his friend Bear. Color in all of the possible different ways he can give the balloons (do not repeat the color pattern).



Problem 9 Look at the picture. Try to make a math problem and solve it.



Circle the smallest pine tree.



Color in yellow the stripes that are longer than the colored one and blue those that are shorter than the colored one.