## Exercise 1.

Memory Exercise: name the objects. Flip the page over. Name the objects. Can you try to remember the details (for example, how many legs? What are the colors?)




Exercise 2.

You have a pair of ears, a pair of eyes, a pair of hands and a pair of feet. Can you find pairs on the picture be;pw and circle them?

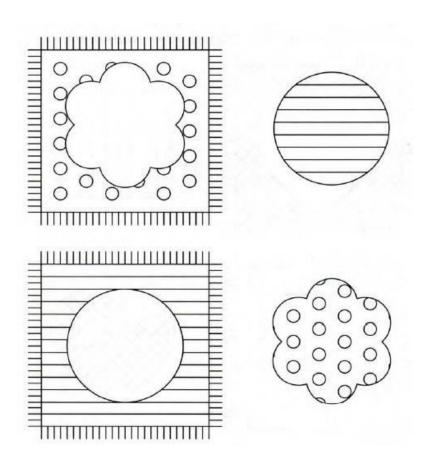


**Exercise 3.** Circle the pictures that have PAIRS of objects.



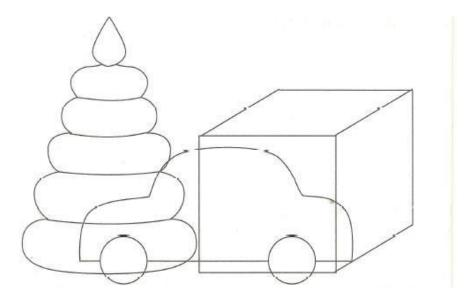
Exercise 4.

Match the pattern



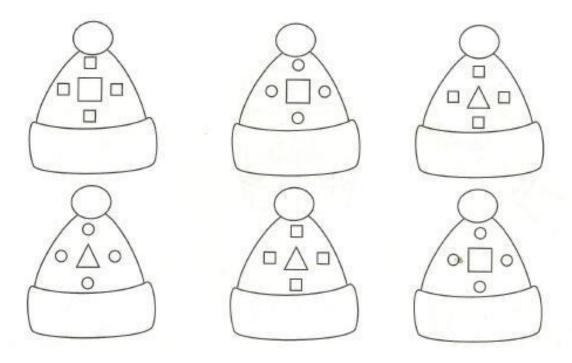
Exercise 5.

Tricky picture: How many toys do you see?

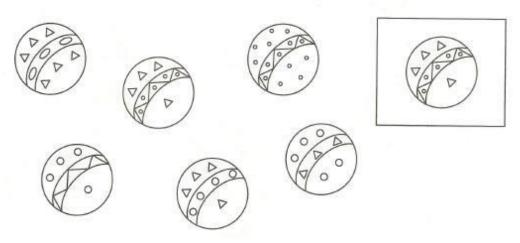


Exercise 6.

Find two hats that looks the SAME, and color them in the SAME way.




Exercise 7. Find the ball that is matching the ball inside the square. Color them in the SAME way.




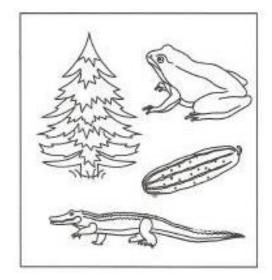
Exercise 8.

Trace the lines with color pencils of your choice. You are an amazing artist!



Exercise 9. Color each picture. Circle the only objects that have something in common. What is it?





Exercise 10. Color in red all the pictures that look like straight lines. Color the objects that look like curved lines in blue.

