
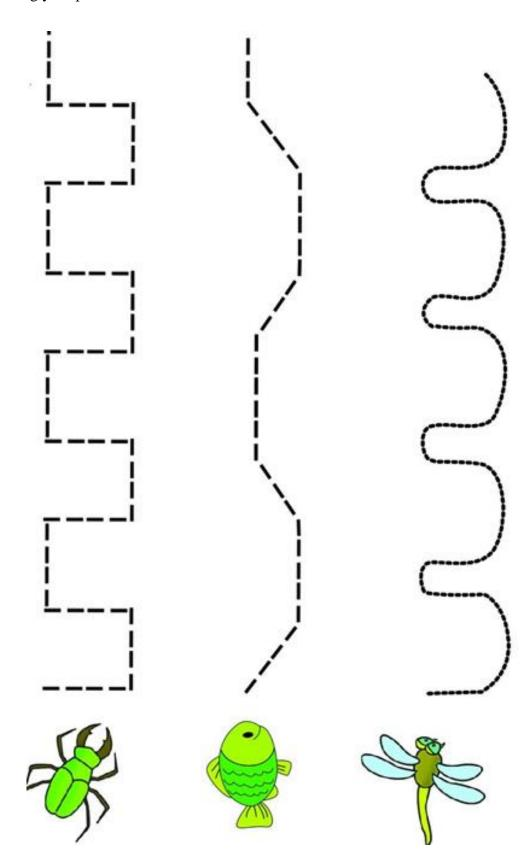
Dear parents, this task to be performed with children is as follows:

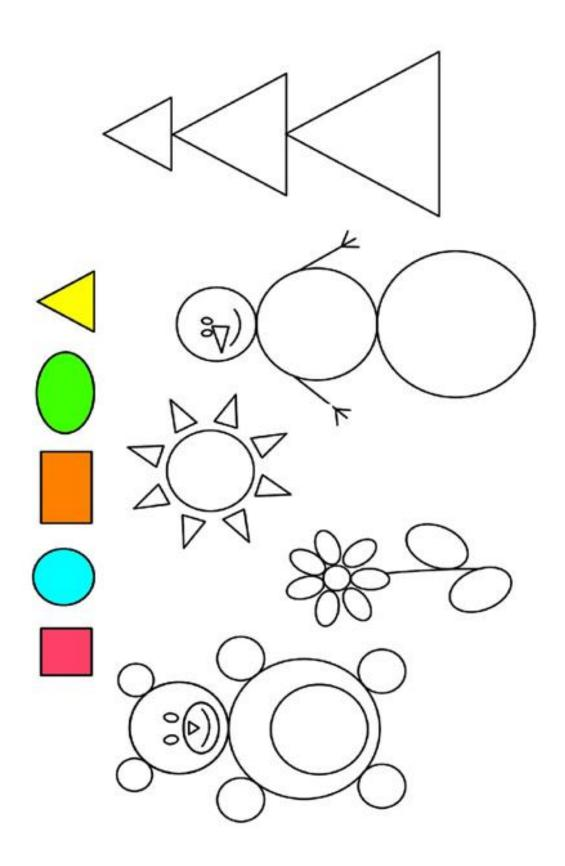
- 1. Tell a story to your child very emotionally, showing all the pictures one by one.
- 2. Cut (you or child) 4 images from the page.
- 3. Mix all the pictures and tell stories again, but ask the child to find the right pictures.
- 4. Ask your child to tell you this story. Task should be repeated 2-3 days in a row entirely, every day adding to your story new words. (use more adjectives, do not be afraid that the child can not repeat them, it is important that he hears them)
- 5. On the last day after the child tells you a story, take a large sheet of **colored** paper and ask your child to put at the pictures in order, and then paste them and bring to the next class.
- Write down the adjectives you used when telling the story.



Trace without lifting your pencil




Color the picture according to color scheme. Name the shapes as you color.



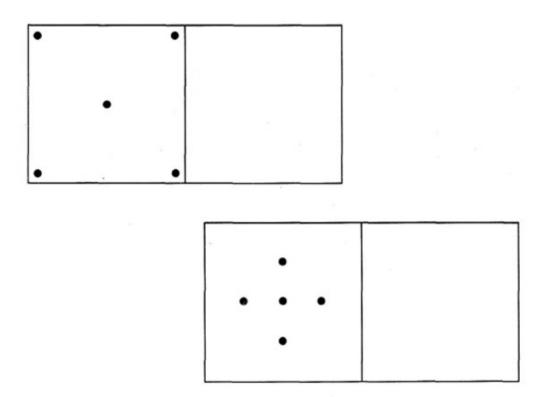
Color the same number of circles as it states to the left. Use different colors please

| Time to comp | lete: Comn | | | | | | |
|--------------|--------------|------------|------------|-------------|------------|------------|------------|
| Exercise 6. | EASY OK HARD | | | INTERESTING | | BORING | |
| 1 circle | \bigcirc | \bigcirc | \bigcirc | \bigcirc | \bigcirc | \bigcirc | \bigcirc |
| 3 circles | \bigcirc | \bigcirc | \bigcirc | \bigcirc | \bigcirc | \bigcirc | 0 |
| 4 circles | \bigcirc | \bigcirc | \bigcirc | \bigcirc | \bigcirc | \bigcirc | \bigcirc |
| 2 circles | \bigcirc | \bigcirc | \bigcirc | \bigcirc | \bigcirc | \bigcirc | \bigcirc |
| 5 circles | \circ | \bigcirc | \bigcirc | \bigcirc | 0 | \bigcirc | \bigcirc |

Finish coloring in the same pattern.



Copy the pattern in the blank square of the domino tile



Copy the pattern of the dots using math squares provided

