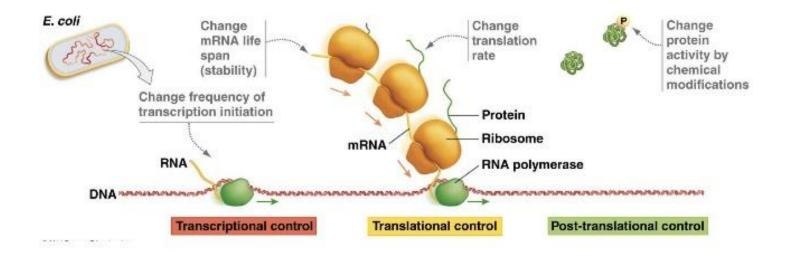
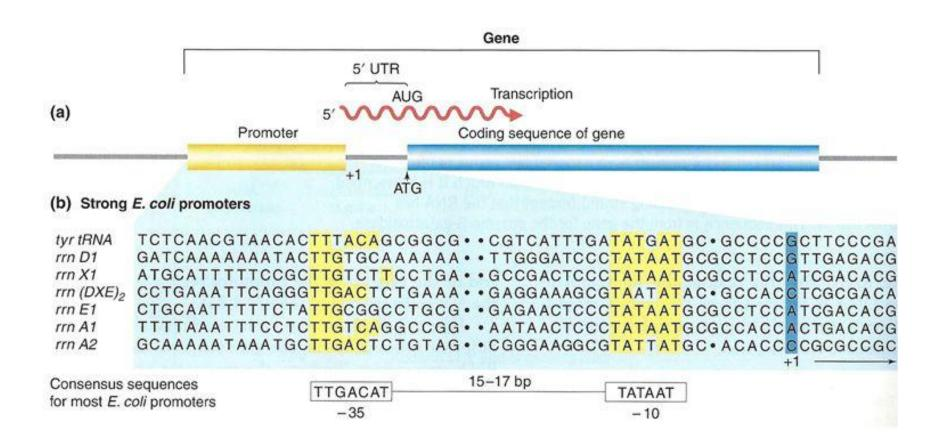
## **Gene Expression**

#### **Regulation of Gene Expression**



- Gene expression can be regulated:
  - During transcription (transcriptional control).
  - During translation (translational control).
  - After translation (post-translational control).

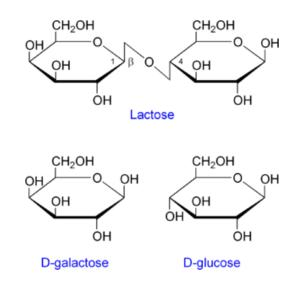
# Bacterial promoters may differ from the consensus sequence



- -35 and -10 sequences determine the rate of a bacterial gene transcription – "strength of the promoter"
- Cell might need some proteins all the time. These proteins are synthesized continuously at the same rate. This is called constitutive gene expression.
- Other proteins could be synthesized in response to an external stimulus, e.g. certain nutrient present in the growth medium.

### Lactose operon

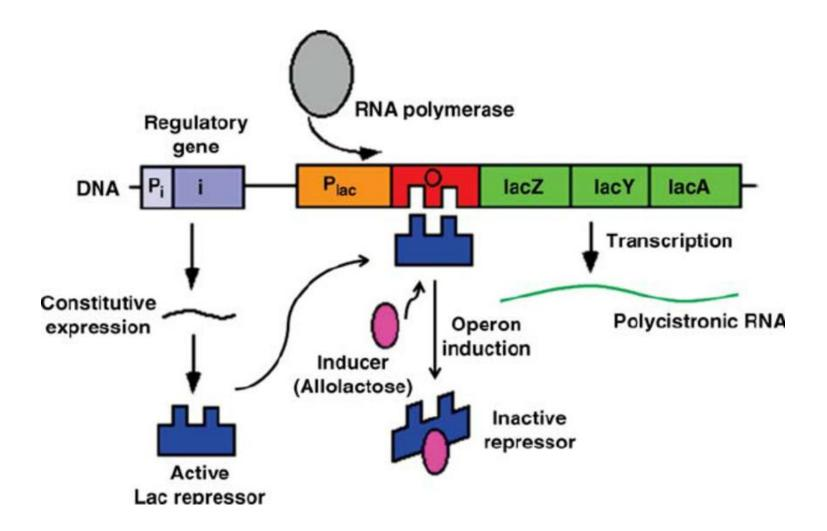
- A cluster of genes under the control of a single promoter is called operon.
- The lac operon (lactose operon) is an operon required for the transport and metabolism of lactose in Escherichia coli

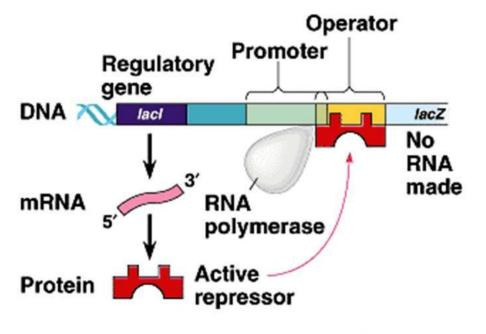


The lac operon consists of three structural genes, and a promoter, a terminator, regulator, and an operator. The three structural genes are: lacZ, lacY, and lacA.

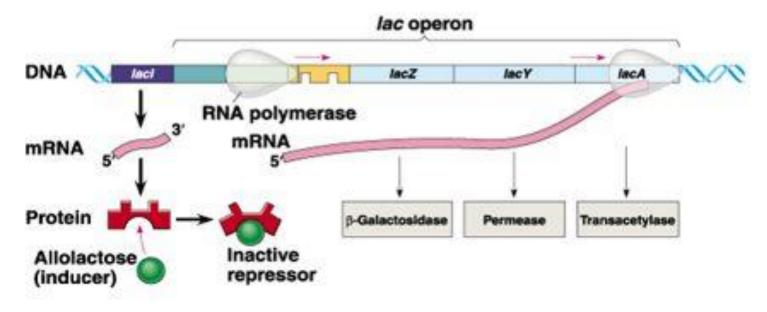
- lacZ encodes β-galactosidase (LacZ), an intracellular enzyme that cleaves the disaccharide lactose into glucose and galactose.
- lacY encodes Beta-galactoside permease (LacY), a transmembrane symporter that pumps β-galactosides including lactose into the cell using a proton gradient in the same direction.
- lacA encodes β-galactoside transacetylase (LacA), an enzyme that transfers an acetyl group from acetyl-CoA to βgalactosides.

Only lacZ and lacY appear to be necessary for lactose catabolism.





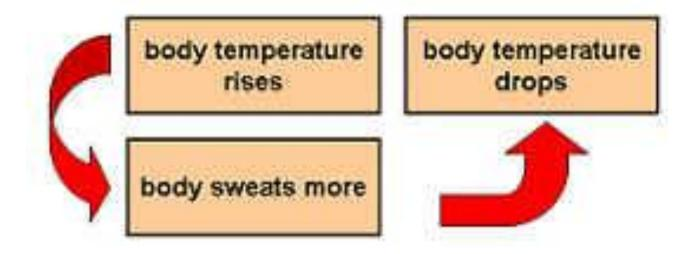
(a) Lactose absent, repressor active, operon off



(b) Lactose present, repressor inactive, operon on

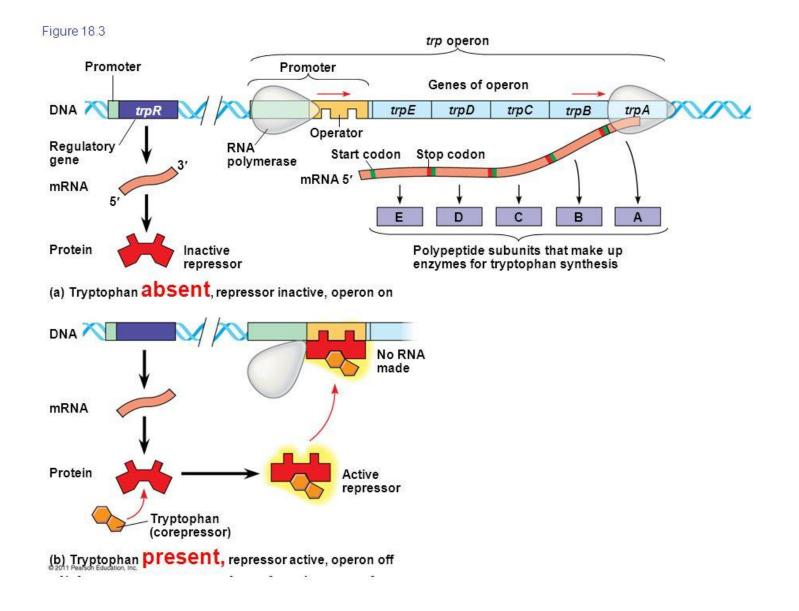
#### Negative feedback loop

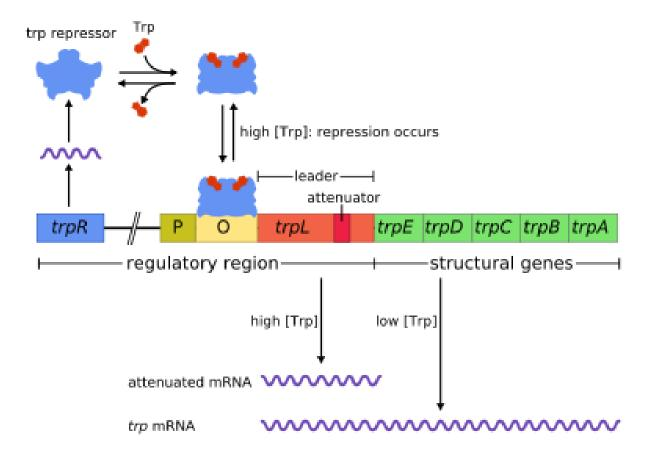
#### **Negative feedback**



### Tryptophan operon

- The trp operon is an operon—a group of genes that is used, or transcribed, together—that codes for the components for production of tryptophan.
- When sufficient amount of tryptophan is present in the cell the expression of the trp operon is repressed. Thus the operon is regulated through the negative feedback loop mechanism.

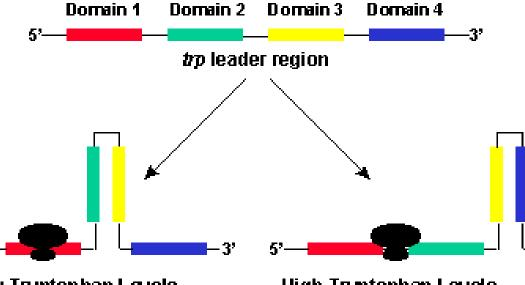




### Attenuation of trp operon

- Attenuation is a second mechanism of negative feedback in the trp operon. The repression system targets the intracellular trp concentration whereas the attenuation responds to the concentration of charged tRNAtrp
- Attenuation is made possible by the fact that in prokaryotes (which have no nucleus), the ribosomes begin translating the mRNA while RNA polymerase is still transcribing the DNA sequence. This allows the process of translation to affect transcription of the operon directly.

#### Attenuation of the trp operon mRNA



#### Low Tryptophan Levels

- Slow translation of Domain 1 peptide
- -Domain 2-3 pairing occurs
- -Normal full gene transcription

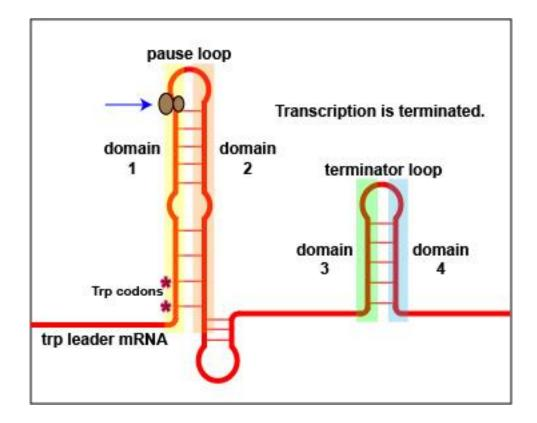
#### High Tryptophan Levels

-Fast translation of domain 1 peptide

32

- -Domain 2 blocked by ribosome
- -Domain 3-4 pairing occurs
- -Attentuation of transcription occurs
- -Only 10% of normal mRNAs made

#### Attenuation, tryptophan present



#### Attenuation, no tryptophan

